FEDERAL ACTUARIAL MEMORANDUM

1. General Information

Company Identifying Information

Company Legal Name: Anthem Health Plans of Kentucky, Inc.

State: Kentucky
HIOS Issuer ID: 36239
NAIC Company Code: 95120
Market: Individual

Effective Date: January 1, 2025

• Company Contact Information

Primary Contact Name: Brian Strong

Primary Contact Telephone Number:
Primary Contact Email Address:

2. Scope and Purpose of the Filing

This is a rate filing for the Individual market ACA-compliant plans offered by Anthem Health Plans of Kentucky, Inc., also referred to as Anthem. The policy forms associated with these plans are listed below. The proposed rates in this filing will be effective for the 2025 plan year beginning January 1, 2025, and apply to plans both On-Exchange and Off-Exchange.

The Memorandum provides support to the rate development and demonstrates that rates are established in compliance with state laws and provisions of the Affordable Care Act. The rates proposed in this submission reflect the regulatory framework and insurer participation in the market as of August 8, 2024. If the regulatory framework or insurer participation in the market changes after this date, proposed rates may no longer be appropriate and should be reevaluated for revision and resubmission. This rate filing is not intended to be used for other purposes.

Policy Form Number(s):

KY_OFFHIX_HM_01-25 KY_ONHIX_HM_01-25

3. Proposed Rate Increase(s)

The proposed rates have been developed from 2023 ACA experience.

The proposed annual rate change by product in this filing is 8.62%, with rate changes by plan from (2.33%) to 19.03%. These ranges are based on the renewing plans, and are consistent with what is reported in the Unified Rate Review Template. Exhibit A shows the rate change for each plan.

Factors that affect the rate changes for all plans include:

- Emerging experience different than projected.
- Trend: This includes the impact of inflation, provider contracting changes, and changes in utilization of services.
- Morbidity: There are anticipated changes in the market-wide morbidity of the covered population in the projection period.
- Changes in anticipated risk adjustment transfer dollars in the projection period.
- > Benefit modifications, including changes made to comply with updated AV requirements.
- Changes in fees and some non-benefit expenses.
- Impact of mandated benefit changes.

Although rates are based on the same claims experience, the rate changes vary by plan due to the following factors:

- Changes in benefit design that vary by plan.
- Updates in benefit relativity factors among plans.
- Updated adjustment factors for catastrophic plans.
- > Changes in some non-benefit expenses that are applied on a PMPM basis.
- Changes in the claim cost relativity by area and network.

In addition to the rate changes by plan described above, we are also making the following other changes from rates previously filed:

- We are adding new benefit plans as shown in Exhibit A.
- Area factors have been revised based on emerging experience and changes in network contracting as shown in Exhibit M.

4. Experience and Current Period Premium, Claims, and Enrollment

The experience period premium and claims reported in Worksheet 1, Section I of the Unified Rate Review Template (URRT) are for the non-grandfathered, single risk pool compliant policies of the identified legal entity in the Individual market.

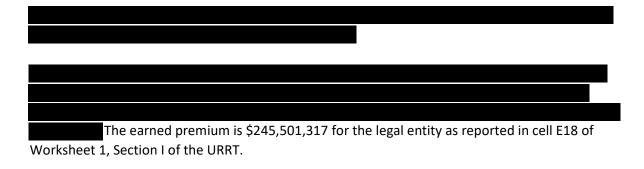
• Paid Through Date

The experience reported in Worksheet 1, Section I of the URRT reflects the incurred claims from January 1, 2023 through December 31, 2023 based on claims paid through May 31, 2024.

• Current Date

The Current Date for Current Enrollment and Current Premium PMPM in Worksheet 2, Section II of the URRT is March 31, 2024.

• Experience Period Premium



Allowed and Incurred Claims Incurred During the Experience Period

The allowed claims are determined by subtracting non-covered benefits, provider discounts, and coordination of benefits amounts from the billed amount.

Allowed and incurred claims are completed using the chain ladder method, an industry standard, by using historic paid vs. incurred claims patterns. The method calculates historic completion percentages, representing the percent of cumulative claims paid of the ultimate incurred amounts for each lag month. Claim backlog files are reviewed on a monthly basis and are accounted for in the historical completion factor estimates.

Allowed and incurred claims reported in Worksheet 1, Section I of the URRT are \$254,042,218 and \$193,764,221, respectively. These amounts differ from those shown in Exhibit B due to the URRT's inclusion of Rx Rebates and transitional plan experience.

5. Benefit Categories


The methodology used to determine benefit categories in Worksheet 1, Section II of the URRT is as follows:

- Inpatient Hospital: Includes non-capitated facility services for medical, surgical, maternity, mental health and substance abuse, skilled nursing, and other services provided in an inpatient facility setting and billed by the facility.
- Outpatient Hospital: Includes non-capitated facility services for surgery, emergency room, lab, radiology, therapy, observation and other services provided in an outpatient facility setting and billed by the facility.
- Professional: Includes non-capitated primary care, specialist, therapy, the professional component of laboratory and radiology, and other professional services, other than hospitalbased professionals whose payments are included in facility fees.
- Other Medical: Includes non-capitated ambulance, home health care, DME, prosthetics, supplies, vision exams, and dental services.
- Capitation: Includes all services provided under one or more capitated arrangements.
- Prescription Drug: Includes drugs dispensed by a pharmacy and rebates received from drug manufacturers.

6. Projection Factors

The experience period claims in Worksheet 1, Section I of the URRT are projected to the projection period using the factors described below. Exhibit C provides a summary of the factors.

Trend Factors (cost/utilization)



Morbidity Adjustment

Adjustments are made to account for the differences between the average morbidity of the experience period population and that of the anticipated population in the projection period.

The morbidity adjustment reflects projected market changes in morbidity. Exhibit E shows the morbidity factor.

• Changes in Demographics (Normalization)

The experience period claims are normalized to reflect anticipated changes in age/gender, area, network, and benefit plan in the projection period. Exhibit D provides detail of each normalization factor below:

- Age/Gender: The assumed claims cost is applied by age and gender to the experience period membership distribution and the projection period membership distribution.
- Area/Network: The area claims factors are developed based on an analysis of allowed claims by network, mapped to the prescribed rating areas using the subscriber's 5-digit zip code, and includes projected changes in provider discounts by region and network.
- Benefit Plan: The experience period claims are normalized to reflect the average benefit level in the projection period using benefit relativities. The benefit relativities include the value of cost shares and anticipated changes in utilization due to the difference in average cost share requirements.

• Plan Design Changes

Changes in benefits include the following items. Exhibit E shows each adjustment factor.

Rx Adjustments: Adjustments are made to reflect differences in the Rx formulary, Rx networks and discounts, and mail order programs between the experience period and the projection period.

• Other Adjustments

Other adjustments to the experience claims data include the following items. Exhibit E and Exhibit F show the factors used for each adjustment.

- Induced Demand Due to Cost Share Reductions: Individuals who fall below 250% of the Federal Poverty Level and enroll in On-Exchange silver plans will be eligible for cost share reductions. The percentage of enrollment in CSR Plans in the experience period is compared to that of the projection period to adjust for the different induced demand level due to CSR between the two periods.
- For Grace Period: The claims experience has been adjusted to account for incidences of enrollees not paying premiums due during the first month of the 90-day grace period when the QHP is liable for paying claims.
- Rx Rebates: The projected claims cost is adjusted to reflect anticipated Rx rebates. These projections take into account the most up-to-date information regarding anticipated rebate contracts, drug prices, anticipated price inflation, and upcoming patent expirations.
- Projected costs of pediatric dental and vision benefits are included.
- ➤ Benefit Mandates: This includes the projected costs of SB188, which impacts prescription drug costs and HB115 which removes cost-sharing on certain breast examinations.

Transitional product experience has been included in Worksheet 1, Section I of the URRT, in compliance with URR Instructions. In Exhibit C, transitional policies are not included in the starting claims PMPM as they are not expected to be enrolled in fully ACA-compliant plans during the projection period.

7. Manual Rate Adjustments

The experience period claims are 100% credible based on the credibility method used. Therefore, a manual rate was not used in the rate development.

8. Credibility of Experience

Credibility Method Used

Based on an analysis of historical data, the standard for fully credible experience is 12,151 members.

To determine credibility, the following formula was used: square root(experience period members / 12,151)

• Resulting Credibility Level Assigned to Base Period Experience

With 28,009 members, the credibility level assigned to the experience period claims is 100%.

9. Establishing the Index Rate

• Experience Period Index Rate

The experience period Index Rate is equal to the allowed claims PMPM for the essential health benefits of Anthem's non-grandfathered business in the Individual market. The experience period Index Rate is \$613.64. No benefits in excess of the essential health benefits have been included in this amount.

• Projection Period Index Rate

The projection period Index Rate is equal to projected allowed claims PMPM for the essential health benefits of Anthem's non-grandfathered business in the Individual market. It reflects the anticipated claim level of the projection period including impact from trend, benefit and demographics as described in Section 6 of this memo.

The projected Index Rate is reported in Worksheet 1, Section II, cell F42 of the URRT and is also shown in Exhibit C. No benefits in excess of the essential health benefits have been included in this amount.

10. Development of the Market-wide Adjusted Index Rate

The Market-wide Adjusted Index Rate is calculated as the Index Rate adjusted for all allowable market-wide modifiers defined in the market rating rules. The three market-wide adjustments - Risk Adjustment, Reinsurance, and Exchange User Fee adjustment - are described below. In compliance with URR Instructions, these adjustments were applied on an allowed basis in the development of the Market-wide Adjusted Index Rate. Exhibit C illustrates the development of the Market-wide Adjusted Index Rate.

Projected Risk Adjustments PMPM

Projection period risk adjustments are estimated based on the HHS payment transfer formula. An independent consultant's study and CMS final 2023 risk adjustment transfers are used to develop the assumptions for the company's relative risk to the market. Projected changes in population movements and demographics that may affect risk adjustments are also considered, as well as the impact of high-cost risk pooling.

The projected risk adjustment PMPMs reported in Worksheet 2 of the URRT are on a paid claim basis, while the projected amount applied to the development of Market-wide Adjusted Index Rate is on an allowed claim basis. Exhibit C and Exhibit G provide details.

• Projected ACA Reinsurance Recoveries Net of Reinsurance Premium

Beginning in 2017, the Federal reinsurance program is no longer in effect. The projected reinsurance amount is \$0.

• Exchange User Fees

Exchange User Fee: The Exchange User Fee is set to zero for this legal entity since Exchange User Fees are not required by Kynect.

11. Plan Adjusted Index Rate

The Plan Adjusted Index Rate is calculated as the Market-wide Adjusted Index Rate adjusted for all allowable plan level modifiers defined in the market rating rules. Exhibit J shows the development. The plan level modifiers are described below:

- AV and Cost Sharing Adjustments: This is a multiplicative factor that adjusts for the projected paid/allowed ratio of each plan, based on the AV metal value with an adjustment for utilization differences due to differences in cost sharing.
- Provider Network Adjustments: This is a multiplicative factor that adjusts for differences in projected claims cost due to different network discounts.
- Adjustments for Benefits in Addition to the Essential Health Benefits: This multiplicative factor adjusts for additional non-EHB benefits shown in Exhibit F.
- Catastrophic Plan Adjustment: This adjustment reflects the projected costs of the population eligible for catastrophic plans. The catastrophic adjustment factor is applied to catastrophic plans only; all other plans have an adjustment factor of 1.0.
- Adjustments for Distribution and Administrative Cost: This is an additive adjustment that includes all the selling expense, administration and retention Items shown in Exhibit H.

12. Calibration

The Plan Adjusted Index Rate is calibrated by the Age, Tobacco, and Geographic factors so that the schedule of premium rates for each plan can be further developed. Exhibit K shows the calibration factors.

Age Curve Calibration

The age factors are based on the Default Federal Standard Age Curve. The age calibration adjustment is calculated as the member weighted average of the age factors, using the projected membership distribution by age, with an adjustment for the maximum of 3 child dependents under age 21. Under this methodology, the approximate average age rounded to the nearest whole number for the risk pool is 50.

• Tobacco Factor Calibration

The tobacco calibration adjustment is calculated as the member weighted average of the tobacco factors, using the projected membership distribution by age, with an adjustment for the maximum of 3 child dependents under age 21.

• Geographic Factor Calibration

The geographic factors are developed from historical claims experience. The geographic calibration adjustment is calculated as the member weighted average of the geographic factors, using the projected membership distribution by area.

13. Consumer Adjusted Premium Rate Development

The Consumer Adjusted Premium Rate is calculated by calibrating the Plan Adjusted Index Rate by the Age, Tobacco, and Geographic calibration factors described above, and applying consumer specific age, geographic and tobacco status rating factors. Exhibit N has the sample rate calculations.

14. Projected Loss Ratio

• Projected Federal MLR

Exhibit I shows the projected Federal MLR for the products in this filing. The calculation is an estimate and is not meant to be a true measure for Federal or State MLR rebate purposes. The products in this filing represent only a subset of Anthem's Individual business. The MLR for Anthem's entire book of Individual business will be compared to the minimum Federal benchmark for purposes of determining regulation-related premium refunds. Also note that the projected Federal MLR presented here does not capture all adjustments, including but not limited to: three-year averaging, credibility, dual option, and deductible. Anthem's projected MLR for the rating period of this rate filing is expected to meet or exceed the minimum MLR standards at the market level after including all adjustments.

15. Actuarial Value Metal Values

The Actuarial Value (AV) Metal Values reported in Worksheet 2, Section I of the URRT are based on the AV Calculator. To the extent a component of the benefit design was not accommodated by an available input within the AV Calculator, the benefit characteristic was adjusted to be actuarially equivalent to an available input within the AV Calculator for purposes of utilizing the AV Calculator as the basis for the AV Metal Values. When applicable, benefits for plans that are not compatible with the parameters of the AV Calculator have been separately identified and documented in the Unique Plan Design Supporting Documentation and Justification that supports the Plan & Benefits Template.

16. Membership Projections

Membership projections are reported in Worksheet 2, Section IV of the URRT. They are based on historical and current enrollment, expected new sales and lapses, and anticipated voluntary movement from grandfathered and transitional policies.

For Silver level plans in the Individual market, the portion of projected membership that will be eligible for cost-sharing reduction subsidies at each subsidy level are estimated from the enrollment data in the experience period. Exhibit O provides projected distributions for each plan.

17. Terminated Plans and Products

Exhibit P provides a listing of products from 2023 and 2024 that will be terminated prior to January 1, 2025.

18. Plan Type

The plan type for each plan reported in Worksheet 2, Section I of the URRT is consistent with the option chosen from the drop-down box.

19. Reliance

In support of this rate development, various data and analyses were provided by other members of Anthem's actuarial staff, including data and analysis related to cost of care, valuation, and pricing. I have reviewed the data and analyses for reasonableness and consistency. I have also relied on Wayne Rosen, FSA, MAAA to provide the actuarial certification for the Unique Plan Design Supporting Documentation and Justification for plans included in this filing.

I, Brian Strong, am an actuary for Elevance Health, the holding company of Anthem. I am a member of the American Academy of Actuaries and a Fellow of the Society of Actuaries. I meet the Qualification Standards of the American Academy of Actuaries to render the actuarial opinion contained herein. I hereby certify that the following statements are true to the best of my knowledge with regards to this filing:

- (1) The projected Index Rate is:
- In compliance with all applicable state and Federal statutes and regulations (45 CFR 156.80 and 147.102)
- Developed in compliance with the applicable Actuarial Standards of Practice
- Reasonable in relation to the benefits provided and the population anticipated to be covered
- Not excessive nor deficient
- (2) The Index Rate and only the allowable modifiers as described in 45 CFR 156.80(d)(1) and 156.80(d)(2) were used to generate plan level rates.
- (3) The geographic rating factors reflect differences in the costs of delivery (which can include unit cost and provider practice pattern differences) and do not include differences for population morbidity by geographic area.
- (4) The most recent AV Calculator was used to determine the AV Metal Values shown in Worksheet 2 of the Part I Unified Rate Review Template for all plans. To the extent a component of the benefit design was not accomodated by an available input within the AV Calculator, the benefit characteristic was adjusted to be actuarially equivalent to an available input within the AV Calculator for purposes of utilizing the AV Calculator as the basis for AV Metal Values. Benefits for plans that are not compatible with the parametrers of the AV Calculator have been separately identified and documented in the Unique Plan Design Supporting Documentation and Justification that supports the Plan & Benefits Template.

The Part I Unified Rate Review Template does not demonstrate the process used by the issuer to develop the rates. Rather it represents information required by Federal regulation to be provided in support of the review of rate changes, for certification of Qualified Health Plans for Federally-Facilitated Exchanges, and for certification that the Index Rate is developed in accordance with Federal regulation, used consistently, and only adjusted by the allowable modifiers. However, this Actuarial Memorandum does accurately describe the process used by the issuer to develop the rates.

The rates proposed in this submission reflect the regulatory framework and insurer participation in the market as of August 8, 2024. If the regulatory framework or insurer participation in the market change after this date, proposed rates may no longer be appropriate and should be reevaluated for revision and resubmission. Issuer market entry and exit can have a significant impact on rates through the risk adjuster mechanisms in the ACA and create a need for reconsideration and revision of proposed premium rates.

Brian Str

Actuarial Director

August 8, 2024

Date

Exhibit A - Non-Grandfathered Rate Changes

Anthem Health Plans of Kentucky, Inc. Individual

Rates Effective January 1, 2025

On/Of HIOS Plan Name	ge Metal Level Catastrophic Catastrophic	Network Name Pathway Transition HMO	Area(s) Offered F		Change (excluding
Anthem Catastrophic Pathway Transition X HMO 9200 (+ Incentives) 36239KY1140043 On Anthem Catastrophic Pathway Transition X HMO 9200 (+ Incentives) 36239KY1140056 On	Catastrophic		Area(s) Offered F		
Anthem Catastrophic Pathway Transition X HMO 9200 (+ Incentives) 36239KY1140056 On		Pathway Transition HMO		Plan Category	aging) ^{{1},{2}}
	Catastrophic	ratiway iraibition filvio		Renewing	15.7%
Anthem Catastrophic Pathway Transition X HMO 9200 (+ Incentives) 36239KY1140057 On	outusti opine	Pathway Transition HMO		Renewing	14.4%
	Catastrophic	Pathway Transition HMO		Renewing	13.6%
Anthem Catastrophic Pathway Transition X HMO 9200 (+ Incentives) 36239KY1140067 On	Catastrophic	Pathway Transition HMO		Renewing	16.5%
Anthem Catastrophic Pathway X HMO 9200 (+ Incentives) 36239KY1140039 On	Catastrophic	Pathway HMO		Renewing	19.0%
Anthem Bronze Pathway X Transition HMO 7700 (\$0 Virtual PCP + \$0 Select Drugs + Incentives) 36239KY1140077 On	Bronze	Pathway Transition HMO		Renewing	12.1%
Anthem Bronze Pathway X Transition HMO 7700 (\$0 Virtual PCP + \$0 Select Drugs + Incentives) 36239KY1140078 On	Bronze	Pathway Transition HMO		Renewing	13.5%
Anthem Bronze Pathway X Transition HMO 7700 (\$0 Virtual PCP + \$0 Select Drugs + Incentives) 36239KY1140079 On	Bronze	Pathway Transition HMO		Renewing	11.0%
Anthem Bronze Pathway X Transition HMO 7700 (\$0 Virtual PCP + \$0 Select Drugs + Incentives) 36239KY1140080 On	Bronze	Pathway Transition HMO		Renewing	9.7%
Anthem Bronze Pathway X HMO 9200 (\$0 Virtual PCP + \$0 Select Drugs + Incentives) 36239KY1140071 On	Bronze	Pathway HMO		Renewing	16.5%
Anthem Bronze Pathway X HMO 7700 (\$0 Virtual PCP + \$0 Select Drugs + Incentives) 36239KY1140076 On	Bronze	Pathway HMO		Renewing	15.5%
Anthem Bronze Pathway X Transition HMO 6800 for HSA (+Incentives) 36239KY1140042 On	Bronze	Pathway Transition HMO		Renewing	10.1%
Anthem Bronze Pathway X Transition HMO 6800 for HSA (+ Incentives) 36239KY1140053 On	Bronze	Pathway Transition HMO		Renewing	11.4%
Anthem Bronze Pathway X Transition HMO 6800 for HSA (+ Incentives) 36239KY1140054 On	Bronze	Pathway Transition HMO		Renewing	9.5%
Anthem Bronze Pathway X Transition HMO 6800 for HSA (+ Incentives) 36239KY1140055 On	Bronze	Pathway Transition HMO		Renewing	7.7%
Anthem Bronze Pathway X Transition HMO 7300 (\$0 Virtual PCP + \$0 Select Drugs + Incentives) 36239KY1140038 On	Bronze	Pathway Transition HMO		Renewing	10.8%
Anthem Bronze Pathway X Transition HMO 7300 (\$0 Virtual PCP + \$0 Select Drugs + Incentives) 36239KY1140051 On	Bronze	Pathway Transition HMO		Renewing	9.5%
Anthem Bronze Pathway X Transition HMO 7300 (\$0 Virtual PCP + \$0 Select Drugs + Incentives) 36239KY1140052 On	Bronze	Pathway Transition HMO		Renewing	8.5%
Anthem Bronze Pathway X Transition HMO 7300 (\$0 Virtual PCP + \$0 Select Drugs + Incentives) 36239KY1140065 On	Bronze	Pathway Transition HMO		Renewing	12.0%
Anthem Bronze Pathway X HMO 6700 (\$0 Virtual PCP + \$0 Select Drugs + Incentives) 36239KY1140001 On	Bronze	Pathway HMO		Renewing	13.3%
Anthem Bronze Pathway X Transition HMO 9200 (\$0 Virtual PCP + \$0 Select Drugs + Incentives) 36239KY1140072 On	Bronze	Pathway Transition HMO		Renewing	12.7%
Anthem Bronze Pathway X Transition HMO 9200 (\$0 Virtual PCP + \$0 Select Drugs + Incentives) 36239KY1140073 On	Bronze	Pathway Transition HMO		Renewing	14.1%
Anthem Bronze Pathway X Transition HMO 9200 (\$0 Virtual PCP + \$0 Select Drugs + Incentives) 36239KY1140074 On	Bronze	Pathway Transition HMO		Renewing	11.8%
Anthem Bronze Pathway X Transition HMO 9200 (\$0 Virtual PCP + \$0 Select Drugs + Incentives) 36239KY1140075 On	Bronze	Pathway Transition HMO		Renewing	11.9%
Anthem Bronze Pathway X HMO 6700 for HSA (+ Incentives) 36239KY1140034 On	Bronze	Pathway HMO		Renewing	12.9%
Anthem Bronze Pathway X HMO 7000 Adult Dental/Vision (\$0 Virtual PCP + \$0 Select Rx) 36239KY1140090 On	Bronze	Pathway HMO		Renewing	16.4%
Anthem Bronze Pathway X Transition HMO 7000 Adult Dental/Vision (\$0 Virtual PCP + \$0 Select Rx) 36239KY1140085 On	Bronze	Pathway Transition HMO		Renewing	12.6%
Anthem Bronze Pathway X Transition HMO 7000 Adult Dental/Vision (\$0 Virtual PCP + \$0 Select Rx) 36239KY1140086 On	Bronze	Pathway Transition HMO		Renewing	13.6%
Anthem Bronze Pathway X Transition HMO 7000 Adult Dental/Vision (\$0 Virtual PCP + \$0 Select Rx) 36239KY1140087 On	Bronze	Pathway Transition HMO		Renewing	11.5%
Anthem Bronze Pathway X Transition HMO 7000 Adult Dental/Vision (\$0 Virtual PCP + \$0 Select Rx) 36239KY1140088 On	Bronze	Pathway Transition HMO		Renewing	11.2%
Anthem Bronze Pathway X HMO 8250 for HSA (+ Incentives) 36239KY1140096 On	Bronze	Pathway HMO		New	0.0%
Anthem Bronze Pathway X Transition HMO 8250 for HSA (+ Incentives) 36239KY1140097 On	Bronze	Pathway Transition HMO		New	0.0%
Anthem Bronze Pathway X Transition HMO 8250 for HSA (+ Incentives) 36239KY1140098 On	Bronze	Pathway Transition HMO		New	0.0%
Anthem Bronze Pathway X Transition HMO 8250 for HSA (+ Incentives) 36239KY1140099 On	Bronze	Pathway Transition HMO		New	0.0%
Anthem Bronze Pathway X Transition HMO 8250 for HSA (+ Incentives) 36239KY1140100 On	Bronze	Pathway Transition HMO		New	0.0%
Anthem Bronze Pathway X Transition HMO 6000 for HSA (+ Incentives) 36239KY1140092 On	Bronze	Pathway Transition HMO		New	0.0%
Anthem Bronze Pathway X Transition HMO 6000 for HSA (+ Incentives) 36239KY1140093 On	Bronze	Pathway Transition HMO		New	0.0%
Anthem Bronze Pathway X Transition HMO 6000 for HSA (+ Incentives) 36239KY1140094 On	Bronze	Pathway Transition HMO		New	0.0%
Anthem Bronze Pathway X Transition HMO 6000 for HSA (+ Incentives) 36239KY1140095 On	Bronze	Pathway Transition HMO		New	0.0%
Anthem Bronze Pathway X HMO 6000 for HSA (+ Incentives) 36239KY1140091 On	Bronze	Pathway HMO		New	0.0%

Exhibit A - Non-Grandfathered Rate Changes

Anthem Health Plans of Kentucky, Inc. Individual

Rates Effective January 1, 2025

HIOS Plan Name	2025 HIOS Plan ID	On/Off 2025 HIOS Plan ID Exchange Metal Level		Network Name	Area(s) Offered	Plan Category	Plan Specific Rate Change (excluding aging) ^{{1,1,{2}}
					Aled(s) Officied	<u> </u>	
Anthem Silver Pathway X Transition HMO 6500 (\$0 Virtual PCP + \$0 Select Drugs + Incentives)	36239KY1140040		Silver	Pathway Transition HMO		Renewing	2.8%
Anthem Silver Pathway X Transition HMO 6500 (\$0 Virtual PCP + \$0 Select Drugs + Incentives)	36239KY1140059		Silver	Pathway Transition HMO		Renewing	0.8%
Anthem Silver Pathway X Transition HMO 6500 (\$0 Virtual PCP + \$0 Select Drugs + Incentives)	36239KY1140066		Silver	Pathway Transition HMO		Renewing	4.0%
Anthem Silver Pathway X Transition HMO 6500 (\$0 Virtual PCP + \$0 Select Drugs + Incentives)	36239KY1140058	On	Silver	Pathway Transition HMO		Renewing	1.9%
Anthem Silver Pathway X HMO 6000 (\$0 Virtual PCP + \$0 Select Drugs + Incentives)	36239KY1140045	On	Silver	Pathway HMO		Renewing	4.8%
Anthem Silver Pathway X HMO 500 (\$0 Virtual PCP + \$0 Select Drugs + Incentives)	36239KY1140064	On	Silver	Pathway HMO		Renewing	8.4%
Anthem Silver Pathway X HMO 3500 (\$0 Virtual PCP + \$0 Select Drugs + Incentives)	36239KY1140005	On	Silver	Pathway HMO		Renewing	9.1%
Anthem Silver Pathway X HMO 3500 for HSA (+ Incentives)	36239KY1140035	On	Silver	Pathway HMO		Renewing	6.0%
Anthem Silver Pathway X Transition HMO 4200 for HSA (+ Incentives)	36239KY1140060	On	Silver	Pathway Transition HMO		Renewing	5.7%
Anthem Silver Pathway X Transition HMO 4200 for HSA (+ Incentives)	36239KY1140046	On	Silver	Pathway Transition HMO		Renewing	4.2%
Anthem Silver Pathway X Transition HMO 4200 for HSA (+ Incentives)	36239KY1140061	On	Silver	Pathway Transition HMO		Renewing	2.6%
Anthem Silver Pathway X Transition HMO 4200 for HSA (+ Incentives)	36239KY1140062	On	Silver	Pathway Transition HMO		Renewing	1.4%
Anthem Silver Pathway X HMO 4000 Adult Dental/Vision (S0 Virtual PCP + \$0 Select Rx)	36239KY1140089	On	Silver	Pathway HMO		Renewing	10.6%
Anthem Silver Pathway X Transition HMO 4000 Adult Dental/Vision (\$0 Virtual PCP + \$0 Select Rx)	36239KY1140081	On	Silver	Pathway Transition HMO		Renewing	7.2%
Anthem Silver Pathway X Transition HMO 4000 Adult Dental/Vision (\$0 Virtual PCP + \$0 Select Rx)	36239KY1140082	On	Silver	Pathway Transition HMO		Renewing	8.9%
Anthem Silver Pathway X Transition HMO 4000 Adult Dental/Vision (\$0 Virtual PCP + \$0 Select Rx)	36239KY1140083	On	Silver	Pathway Transition HMO		Renewing	6.4%
Anthem Silver Pathway X Transition HMO 4000 Adult Dental/Vision (\$0 Virtual PCP + \$0 Select Rx)	36239KY1140084	On	Silver	Pathway Transition HMO		Renewing	4.5%
Anthem Gold Pathway X HMO 2300 (\$0 Virtual PCP + \$0 Select Drugs + Incentives)	36239KY1140009	On	Gold	Pathway HMO		Renewing	4.3%
Anthem Gold Pathway X Transition HMO 2300 (\$0 Virtual PCP + \$0 Select Drugs + Incentives)	36239KY1140044	On	Gold	Pathway Transition HMO		Renewing	1.8%
Anthem Gold Pathway X Transition HMO 2300 (\$0 Virtual PCP + \$0 Select Drugs + Incentives)	36239KY1140068	On	Gold	Pathway Transition HMO		Renewing	2.2%
Anthem Gold Pathway X Transition HMO 2300 (\$0 Virtual PCP + \$0 Select Drugs + Incentives)	36239KY1140069	On	Gold	Pathway Transition HMO		Renewing	0.0%
Anthem Gold Pathway X Transition HMO 2300 (\$0 Virtual PCP + \$0 Select Drugs + Incentives)	36239KY1140070	On	Gold	Pathway Transition HMO		Renewing	-2.3%

^{1} Plan level increases in rates do not include demographic changes in the population.

^[2] Plan level rate increases were developed in accordance to URR Instructions. For 'New' 2025 plans, non-zero rate increases were calculated based off 2024 terminated plans mapped to them.

Exhibit B - Claims Experience for Rate Developments

Anthem Health Plans of Kentucky, Inc. Individual

Experience Rate Claims Experience

Incurred January 1, 2023 through December 31, 2023
Paid through May 31, 2024

PAID CLAIMS:									
Incurred and	Incurred and Paid Claims: IBNR: Fully Incurred Claims:				Total	Member	Total		
Medical	Drug	Medical	Drug	Medical Drug		Capitation	Benefit Expense	Months	PMPM
\$108,516,915	\$71,902,042	\$1,362,813	\$181,026	\$109,879,729	\$72,083,068	\$135	\$181,962,932	336,111	\$541.38

ALLOWED CLAIMS:									
Incurred and	rred and Paid Claims: IBNR: Fully Incurred Claims:				Total	Member	Total		
Medical	Drug	Medical	Drug	Medical Drug Capit		Capitation	Benefit Expense	Months	PMPM
\$143,843,829	\$87,091,469	\$1,769,170	\$218,247	\$145,612,999	\$87,309,716	\$135	\$232,922,850	336,111	\$692.99

<u>Note</u>

^{1} The 'Experience Rate Claims Experience' above does not account for Transitional Plans, Rx Rebates, or Reinsurance in 'Paid Claims', whereas the claims shown in Worksheet 1, Section 1 of the URRT include them, if present.

Exhibit C - Market-wide Adjusted Index Rate Development

Anthem Health Plans of Kentucky, Inc. Individual

Rates Effective January 1, 2025

	Experience Rate	
1) Starting Paid Claims PMPM	\$541.38	Exhibit B
2) x Normalization Factor		Exhibit D
3) = Normalized Claims		= (1) x (2)
4) x Plan Design Changes		Exhibit E
5) x Morbidity Changes		Exhibit E
6) x Trend Factor		Exhibit E
7) x Other Cost of Care Impacts		Exhibit E
8) = Projected Paid Claim Cost		$= (3) \times (4) \times (5) \times (6) \times (7)$
9) Credibility Weight		
10) Blended Paid Claims		
11) - Non-EHBs Embedded in Line Item 1) Above		
12) = Projected Paid Claims, Excluding ALL Non-EHBs		= (10) - (11)
13) + Rx Rebates		Exhibit F
14) + CSR Receivable		Exhibit F
15) + Additional EHBs		Exhibit F
16) = Projected Paid Claims for EHBs	\$570.00	= (12) + (13) + (14) + (15)
17) ÷ Paid to Allowed Ratio	0.7741	_
18) = Index Rate ^{2}	\$736.34	= (16) / (17)
19) Reinsurance Contribution	\$0.00	Exhibit G
20) Expected Reinsurance Payments	\$0.00	Exhibit G
21) Risk Adjustment Net Transfer		Exhibit G
22) Marketplace User Fee		Exhibit H
23) = Market-wide Adjusted Index Rate ^{3}	\$755.38	= (18)+[(19)+(20)+(21)+(22)] ÷ (17)

- {1} Factors above are detailed in subsequent exhibits
- {2} Index Rate is Projected Allowed Claims for EHBs only
- {3} The Market-wide Adjusted Index Rate is the same for all plans in the single risk pool

Exhibit D - Normalization Factors

Anthem Health Plans of Kentucky, Inc. Individual

Rates Effective January 1, 2025

	Average Claim Factor		
	Experience Period	Normalization	
	Population	Population	Factor ⁽¹⁾
Age/Gender	_		
Area/Network			
Benefit Plan			
Total			

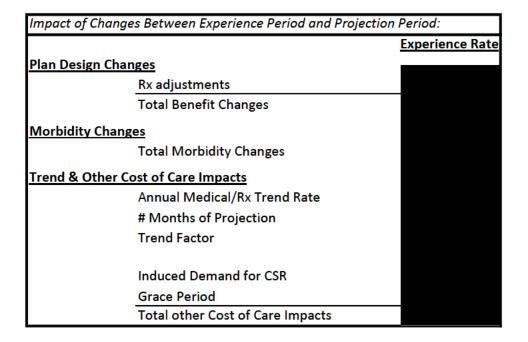
<u>Note</u>

{1} Normalization Factor = Future Population Factor / Experience Period Population Factor

Exhibit E - Projection Period Adjustments

Anthem Health Plans of Kentucky, Inc. Individual

Rates Effective January 1, 2025



Note

{1} Explanation of the factors above is provided in the Actuarial Memorandum

Exhibit F - Other Claim Adjustments

Anthem Health Plans of Kentucky, Inc. Individual

Rates Effective January 1, 2025

Other Claim Adjustments						
<u>PMPM</u>						
Rx Rebates						
CSR Receivable						
Additional EHBs						
Pediatric Dental						
Pediatric Vision						
Benefit Mandates						
Total - Additional EHBs						
Additional non-EHBs						
CCP, Adult Dental, Adult Vision						
Total - Additional Non-EHBs						

NOTES:

{1} This exhibit includes projected claims from lines 13, 14, and 15 of Exhibit C and additional non EHBs.

Exhibit G - Risk Adjustment and Reinsurance · Contributions and Payments

Anthem Health Plans of Kentucky, Inc. Individual

Rates Effective January 1, 2025

Risk Adjustment:								
РМРМ		Net Transfer{1}						
Federal Program								
{2}								
Reinsurance: {2}								
PMPM	Contributions Made	Expected Receipts						
Federal Program	\$0.00	\$0.00						
Grand Total of All Risk Mitigation Programs								

- {1} Projected risk adjustment transfer amount is explained in the Memorandum "Development of the Market-wide Adjusted Index Rate" Section.
- {2} Federal Reinsurance Program is no longer applicable starting in 2017.

Exhibit H - Non-Benefit Expenses and Profit & Risk

Anthem Health Plans of Kentucky, Inc. Individual

Rates Effective January 1, 2025

	Expenses Applied As a PMPM Cost	Expenses Applied as a % of Premium ⁽¹⁾	Expenses Expressed as a PMPM ^{5}
Administrative Expenses			
Administrative Costs			
Quality Improvement Expense			
Selling Expense			
Specialty Expenses			
Total Administrative Expenses			\$55.08
Taxes and Fees			
PCORI Fee			
ACA Insurer Fee			
Risk Adjustment Fee ^{2}			
Marketplace User Fee			
MLR-Deductible Federal/State Income Taxes ^{3}			
Misc Taxes & Fees - %-of-Premium			
Total Taxes and Fees			\$20.61
Profit and Risk Margin ⁽⁴⁾			\$35.59
Total Non-Benefit Expenses, Profit, and Risk			\$111.27

- {1} The sum of the rounded percentages shown may not equal the total at the bottom of the table due to rounding.
- {2} The Risk Adjustment User Fee reflects the per capita annual user fee rate established by HHS at the time this filing was prepared: \$2.16 per year or \$0.18 per-enrollee-per-month.
- {3} Includes only those income taxes which are deductible from the MLR denominator; in particular, Federal income taxes on investment income are excluded.
- {4} Profit and Risk Margin shown here is post-tax profit, net of those federal and state income taxes which are deductible from the MLR denominator.
- {5} Anthem's Non-Benefit Expenses are applied in both PMPM and % of Premium as shown above. The last column expresses all non-benefit Expenses in PMPM only.

Exhibit I - Federal MLR Estimated Calculation

Anthem Health Plans of Kentucky, Inc. Individual

Rates Effective January 1, 2025

Numerator:	
Incurred Claims ^{1}	Exhibit C (Line 16) + Exhibit F (Total Non-EHBs)
+ Quality Improvement Expense	Exhibit H
+ Risk Corridor Contributions	
+ Risk Adjustment Net Transfer	Exhibit G
+ Reinsurance Receipts	Exhibit G
+ Risk Corridor Receipts	
+ Reduction to Rx Incurred Claims (ACA MLR)	Footnote (3)
= Estimated Federal MLR Numerator	
Denominator:	
Premiums ^{2}	Incurred Claims + Exhibit G (Total) + Exhibit H (Total)
- Federal and State Taxes	Exhibit H (Federal/State Income Taxes)
- Premium Taxes	Exhibit H (Premium Tax)
- Risk Adjustment User Fee	Exhibit H
- Reinsurance Contributions	Exhibit G
- Licensing and Regulatory Fees	Exhibit H (PCORI, ACA and Marketplace Fees)
= Estimated Federal MLR Denominator	
Estimated Federal MLR	Footnote ^{4}

- {1} Incurred Claims = Projected Paid Claims for EHB (Exhibit C Line 16) + additional non EHBs (Exhibit F Total Non-EHBs)
- {2} Premiums = Incurred Claims in this exhibit + Risk Mitigation Programs in Exhibit G + Non-Benefit Expenses and Profit & Risk Margin in Exhibit H
- {3} This is the amount of 2025 pharmacy claims that are attributable to PBM Administrative Expenses (i.e. the 'retail spread' or 'pharmacy claims margin'). It is calculated by applying the 3rd party margin percentage to the 2025 projected Pharmacy claims including projected rebates.
- [4] The above calculation is purely an estimate and not meant to be compared to the minimum MLR benchmark for federal/state MLR rebate purposes:
 - * The above calculation represents only the products in this filing. Federal MLR will be calculated at the legal entity and market level.
 - * Not all numerator/denominator components are captured above (for example, fraud and prevention program costs, payroll taxes, assessments for state high risk pools etc.).
 - * Other adjustments may also be applied within the federal MLR calculation such as 3-year averaging, new business, credibility, deductible and dual option. These are ignored in the above calculation.
 - * Licensing and Regulatory Fees include ACA-related fees as allowed under the MLR Final Rule.

Exhibit J - Plan Adjusted Index Rate and Consumer Adjusted Premium Rates

Anthem Health Plans of Kentucky, Inc. Individual

Rates Effective January 1, 2025

					Adjustment for					
		Market Adjusted		Provider	Benefits in					
		Index Rate (Exhibit	Cost Sharing	Network	Addition to the	Catastrophic F	lan Administrative Cos	ts Plan Adjusted	Calibration	Consumer Adjusted
HIOS Plan Name	HIOS Plan ID	c) `	Adjustment	Adjustment	EHBS	Adjustment	(1) (2)	Index Rate (3)	Factor (4)	Premium Rate (5)
Anthem Catastrophic Pathway Transition X HMO 9200 (+ Incentives)	36239KY1140043	\$755.38						\$444.64		
Anthem Catastrophic Pathway Transition X HMO 9200 (+ Incentives)	36239KY1140056	\$755.38						\$449.61		
Anthem Catastrophic Pathway Transition X HMO 9200 (+ Incentives)	36239KY1140057	\$755.38						\$447.66		
Anthem Catastrophic Pathway Transition X HMO 9200 (+ Incentives)	36239KY1140067	\$755.38						\$435.01		
Anthem Catastrophic Pathway X HMO 9200 (+ Incentives)	36239KY1140039	\$755.38						\$528.38		
Anthem Bronze Pathway X Transition HMO 7700 (\$0 Virtual PCP + \$0 Select Drugs + Incentives)	36239KY1140077	\$755.38						\$595.59		
Anthem Bronze Pathway X Transition HMO 7700 (\$0 Virtual PCP + \$0 Select Drugs + Incentives)	36239KY1140078	\$755.38						\$582.69		
Anthem Bronze Pathway X Transition HMO 7700 (\$0 Virtual PCP + \$0 Select Drugs + Incentives)	36239KY1140079	\$755.38						\$602.25		
Anthem Bronze Pathway X Transition HMO 7700 (\$0 Virtual PCP + \$0 Select Drugs + Incentives)	36239KY1140080	\$755.38						\$599.63		
Anthem Bronze Pathway X HMO 9200 (\$0 Virtual PCP + \$0 Select Drugs + Incentives)	36239KY1140071	\$755.38						\$667.13		
Anthem Bronze Pathway X HMO 7700 (\$0 Virtual PCP + \$0 Select Drugs + Incentives)	36239KY1140076	\$755.38						\$707.75		
Anthem Bronze Pathway X Transition HMO 6800 for HSA (+ Incentives)	36239KY1140042	\$755.38						\$610.86		
Anthem Bronze Pathway X Transition HMO 6800 for HSA (+ Incentives)	36239KY1140053	\$755.38						\$597.62		
Anthem Bronze Pathway X Transition HMO 6800 for HSA (+ Incentives)	36239KY1140054	\$755.38						\$617.69		
Anthem Bronze Pathway X Transition HMO 6800 for HSA (+ Incentives)	36239KY1140055	\$755.38						\$615.00		
Anthem Bronze Pathway X Transition HMO 7300 (\$0 Virtual PCP + \$0 Select Drugs + Incentives)	36239KY1140038	\$755.38						\$596.60		
Anthem Bronze Pathway X Transition HMO 7300 (\$0 Virtual PCP + \$0 Select Drugs + Incentives)	36239KY1140051	\$755.38						\$603.27		
Anthem Bronze Pathway X Transition HMO 7300 (\$0 Virtual PCP + \$0 Select Drugs + Incentives)	36239KY1140052	\$755.38						\$600.65		
Anthem Bronze Pathway X Transition HMO 7300 (\$0 Virtual PCP + \$0 Select Drugs + Incentives)	36239KY1140065	\$755.38						\$583.67		
Anthem Bronze Pathway X HMO 6700 (\$0 Virtual PCP + \$0 Select Drugs + Incentives)	36239KY1140001	\$755.38						\$708.48		
Anthem Bronze Pathway X Transition HMO 9200 (\$0 Virtual PCP + \$0 Select Drugs + Incentives)	36239KY1140072	\$755.38						\$561.41		
Anthem Bronze Pathway X Transition HMO 9200 (\$0 Virtual PCP + \$0 Select Drugs + Incentives)	36239KY1140073	\$755.38						\$549.24		
Anthem Bronze Pathway X Transition HMO 9200 (\$0 Virtual PCP + \$0 Select Drugs + Incentives)	36239KY1140074	\$755.38						\$567.68		
Anthem Bronze Pathway X Transition HMO 9200 (\$0 Virtual PCP + \$0 Select Drugs + Incentives)	36239KY1140075	\$755.38						\$565.21		
Anthem Bronze Pathway X HMO 6700 for HSA (+ Incentives)	36239KY1140034	\$755.38						\$729.93		
Anthem Bronze Pathway X HMO 7000 Adult Dental/Vision (\$0 Virtual PCP + \$0 Select Rx)	36239KY1140090	\$755.38						\$717.74		
Anthem Bronze Pathway X Transition HMO 7000 Adult Dental/Vision (\$0 Virtual PCP + \$0 Select Rx)	36239KY1140085	\$755.38						\$604.00		
Anthem Bronze Pathway X Transition HMO 7000 Adult Dental/Vision (\$0 Virtual PCP + \$0 Select Rx)	36239KY1140086	\$755.38						\$590.91		
Anthem Bronze Pathway X Transition HMO 7000 Adult Dental/Vision (\$0 Virtual PCP + \$0 Select Rx)	36239KY1140087	\$755.38						\$610.75		
Anthem Bronze Pathway X Transition HMO 7000 Adult Dental/Vision (\$0 Virtual PCP + \$0 Select Rx)	36239KY1140088	\$755.38						\$608.09		
Anthem Bronze Pathway X HMO 8250 for HSA (+ Incentives)	36239KY1140096	\$755.38						\$692.44		
Anthem Bronze Pathway X Transition HMO 8250 for HSA (+ Incentives)	36239KY1140097	\$755.38						\$582.71		
Anthem Bronze Pathway X Transition HMO 8250 for HSA (+ Incentives)	36239KY1140098	\$755.38						\$570.08		
Anthem Bronze Pathway X Transition HMO 8250 for HSA (+ Incentives)	36239KY1140099	\$755.38						\$589.22		
Anthem Bronze Pathway X Transition HMO 8250 for HSA (+ Incentives)	36239KY1140100	\$755.38						\$586.65		
Anthem Bronze Pathway X Transition HMO 6000 for HSA (+ Incentives)	36239KY1140092	\$755.38						\$590.23		
Anthem Bronze Pathway X Transition HMO 6000 for HSA (+ Incentives)	36239KY1140093	\$755.38						\$577.43		
Anthem Bronze Pathway X Transition HMO 6000 for HSA (+ Incentives)	36239KY1140094	\$755.38						\$596.82		
Anthem Bronze Pathway X Transition HMO 6000 for HSA (+ Incentives)	36239KY1140095	\$755.38						\$594.23		
Anthem Bronze Pathway X HMO 6000 for HSA (+ Incentives)	36239KY1140091	\$755.38						\$701.37		
Anthem Silver Pathway X Transition HMO 6500 (\$0 Virtual PCP + \$0 Select Drugs + Incentives)	36239KY1140040	\$755.38						\$643.88		
Anthem Silver Pathway X Transition HMO 6500 (\$0 Virtual PCP + \$0 Select Drugs + Incentives)	36239KY1140059	\$755.38						\$648.24		
Anthem Silver Pathway X Transition HMO 6500 (\$0 Virtual PCP + \$0 Select Drugs + Incentives)	36239KY1140066	\$755.38						\$629.92		
Anthem Silver Pathway X Transition HMO 6500 (\$0 Virtual PCP + \$0 Select Drugs + Incentives)	36239KY1140058	\$755.38						\$651.07		
Anthem Silver Pathway X HMO 6000 (\$0 Virtual PCP + \$0 Select Drugs + Incentives)	36239KY1140045	\$755.38						\$754.70		
Anthem Silver Pathway X HMO 500 (\$0 Virtual PCP + \$0 Select Drugs + Incentives)	36239KY1140064	\$755.38						\$805.08		
Anthem Silver Pathway X HMO 3500 (\$0 Virtual PCP + \$0 Select Drugs + Incentives)	36239KY1140005	\$755.38						\$799.13		
Anthem Silver Pathway X HMO 3500 for HSA (+ Incentives)	36239KY1140035	\$755.38						\$809.66		
Anthem Silver Pathway X Transition HMO 4200 for HSA (+ Incentives)	36239KY1140060	\$755.38						\$661.00		
Anthem Silver Pathway X Transition HMO 4200 for HSA (+ Incentives)	36239KY1140046	\$755.38						\$675.65		
Anthem Silver Pathway X Transition HMO 4200 for HSA (+ Incentives)	36239KY1140061	\$755.38						\$683.20		
Anthem Silver Pathway X Transition HMO 4200 for HSA (+ Incentives)	36239KY1140062	\$755.38						\$680.22		
Anthem Silver Pathway X HMO 4000 Adult Dental/Vision (\$0 Virtual PCP + \$0 Select Rx)	36239KY1140089	\$755.38						\$803.45		
Anthem Silver Pathway X Transition HMO 4000 Adult Dental/Vision (\$0 Virtual PCP + \$0 Select Rx)	36239KY1140081	\$755.38						\$676.13		
Anthem Silver Pathway X Transition HMO 4000 Adult Dental/Vision (\$0 Virtual PCP + \$0 Select Rx)	36239KY1140082	\$755.38						\$661.47		
Anthem Silver Pathway X Transition HMO 4000 Adult Dental/Vision (\$0 Virtual PCP + \$0 Select Rx)	36239KY1140083	\$755.38						\$683.68		
Anthem Silver Pathway X Transition HMO 4000 Adult Dental/Vision (\$0 Virtual PCP + \$0 Select Rx)	36239KY1140084	\$755.38						\$680.71		
•										

Exhibit J - Plan Adjusted Index Rate and Consumer Adjusted Premium Rates

Anthem Health Plans of Kentucky, Inc. Individual

Rates Effective January 1, 2025

HIOS Plan Name	HIOS Plan ID	Market Adjusted Index Rate (Exhibit C)	Cost Sharing Adjustment	Provider Network Adjustment	Adjustment for Benefits in Addition to the EHBS	Catastrophic Plan Adi Adjustment ⁽¹⁾	ministrative Costs	Plan Adjusted Index Rate ⁽³⁾	Calibration Factor ⁽⁴⁾	Consumer Adjusted Premium Rate ⁽⁵⁾
Anthem Gold Pathway X HMO 2300 (\$0 Virtual PCP + \$0 Select Drugs + Incentives)	36239KY1140009	\$755.38						\$1,005.17		
Anthem Gold Pathway X Transition HMO 2300 (\$0 Virtual PCP + \$0 Select Drugs + Incentives)	36239KY1140044	\$755.38						\$845.88		
Anthem Gold Pathway X Transition HMO 2300 (\$0 Virtual PCP + \$0 Select Drugs + Incentives)	36239KY1140068	\$755.38						\$827.55		
Anthem Gold Pathway X Transition HMO 2300 (\$0 Virtual PCP + \$0 Select Drugs + Incentives)	36239KY1140069	\$755.38						\$855.33		
Anthem Gold Pathway X Transition HMO 2300 (\$0 Virtual PCP + \$0 Select Drugs + Incentives)	36239KY1140070	\$755.38						\$851.61		

Notes:

- [1] This adjustment reflects the projected costs of the population eligible for catastrophic plans.
- [2] This is an additive adjustment that includes all the selling expense, administration and retention Items shown in Exhibit H, with the exception of the Exchange User Fee. The Exchange User Fee has been included in the Market-wide Adjusted Index Rate at the market level.
- (3) The Plan Adjusted Index Rate is calculated by multiplying the Market-wide Adjusted Index Rate by the AV and cost sharing, provider network, benefits in addition to the EHBs, and catastrophic plan adjustments and then adding the administrative costs. The Plan Adjusted Index Rate can also be described as a Plan Level
- {4} See Exhibit K Calibration.
- [5] The Consumer Adjusted Premium Rate is equal to 'Plan Adjusted Index Rate' divided by 'Calibration Factor'.

Exhibit K - Calibration

Anthem Health Plans of Kentucky, Inc. Individual

Rates Effective January 1, 2025

Average rating factors for 2025 population:			
Calibration Factors			
Age	1.7707		
Age Tobacco			
Area	0.9993		
Total Calibration Factor{1}			

- {1} Total Calibration factor was used in Exhibit J.
- {2} Age calibration includes adjustments for membership that exceeds the three child dependent cap, as permitted by CMS per 2025 Part 3 Instructions.

Exhibit L - Age and Tobacco Factors

Anthem Health Plans of Kentucky, Inc. Individual

Rates Effective January 1, 2025

	Age Factors	Tobacco Factors
Age	2025	
0-14	0.765	
15	0.833	
16	0.859	
17	0.885	
18	0.913	
19	0.941	
20	0.970	
21	1.000	
22	1.000	
23	1.000	
24	1.000	
25	1.004	
26	1.024	
27	1.048	
28	1.087	
29	1.119	
30	1.135	
31	1.159	
32	1.183	
33	1.198	
34	1.214	
35	1.222	
36	1.230	
37	1.238	
38	1.246	
39	1.262	
40	1.278	
41	1.302	
42	1.325	
43	1.357	
44	1.397	
45	1.444	
46	1.500	
47	1.563	
48	1.635	
49	1.706	
50	1.786	
51	1.865	
52	1.952	
53	2.040	
54	2.135	
55	2.230	
56	2.333	
57	2.437	
58	2.548	
59	2.603	
60	2.714	
61	2.810	
62	2.873	
63	2.952	
64+	3.000	

NOTES:

The weighted average of these factors for the entire risk pool included in this rate filing is provided in Exhibit K.

Exhibit M - Area Factors

Anthem Health Plans of Kentucky, Inc. Individual

Rates Effective January 1, 2025

Rating Area Description	2025 Area Rating Factor	2024 Area Rating Factor	Change
1 Western KY			
2 Owensboro			
3 Louisville			
4 Southern KY			
5 Lexington			
6 Northern KY			
7 Northeastern KY			
8 Southeastern KY			

NOTES:

{1} The weighted average of these factors for the entire risk pool included in this rate filing is provided in Exhibit K.

Exhibit N - Sample Rate Calculation

Anthem Health Plans of Kentucky, Inc. Individual

Rates Effective January 1, 2025

Name: John Doe
Effective Date: 1/1/2025
On/Off Exchange: On
Metal Level: Bronze

Plan ID: 36239KY1140077

Rating Area: 03
Family Members Covered:

	<u>Age</u>	Smoker?
Subscriber	47	N
Spouse	42	N
Child (age 21+)	25	Y
Child #1	20	N
Child #2	16	N

Calculation of Monthly Premium:

Consumer Adjusted Premium Rate \$333.85 Exhibit J x Area Factor 0.9464 Exhibit M Rate Adjusted for Area = \$315.96

Age/Tobacco Factors:

Exhibit L

	Age Factor	Tobacco Factor
Subscriber	1.563	1.000
Spouse	1.325	1.000
Child (age 21+)	1.004	
Child #1	0.970	1.000
Child #2	0.859	1.000

Final Monthly Premium PMPM:

	<u>PMPM</u>
Subscriber	\$493.85
Spouse	\$418.65
Child (age 21+)	
Child #1	\$306.48 \$271.41
Child #2	\$271.41
TOTAL	

NOTES:

As per the Market Reform Rule, when computing family premiums no more than the three oldest covered children under the age of 21 are taken into account whereas the premiums associated with each child age 21+ are included.

Minor rate variances may occur due to differences in rounding methodology.

Exhibit O - Silver Plan Membership Projections for Cost-Sharing Reductions

Anthem Health Plans of Kentucky, Inc. Individual

Rates Effective January 1, 2025

Silver Plan		Projec	ted Membership by Sub	sidy Level:	
HIOS Standard Component Plan ID	Zero Cost Sharing	<u>100-150%</u>	<u>150%-200%</u>	200%-250%	<u>Standard</u>
36239KY1140040	0	459	770	450	584
36239KY1140059	0	25	43	25	32
36239KY1140066	0	161	271	158	207
36239KY1140058	0	11 5	192	112	147
36239KY1140045	1	581	1,388	920	2,214
36239KY1140064	0	104	249	165	398
36239KY1140005	1	321	767	509	1,223
36239KY1140035	0	89	214	142	340
36239KY1140060	0	109	183	107	139
36239KY1140046	0	182	306	179	231
36239KY1140061	0	43	72	42	54
36239KY1140062	0	13	21	13	16
36239KY1140089	0	149	356	236	567
36239KY1140081	0	188	316	185	241
36239KY1140082	0	61	102	59	77
36239KY1140083	0	54	90	53	68
36239KY1140084	0	12	20	12	15

Exhibit P - Terminated Products

Anthem Health Plans of Kentucky, Inc. Individual

Effective January 1, 2025

Following are the products that	rill be terminated prior to the effective date:
This includes products that have o	xperience included in the URRT during the experience period and any products that were not
in effect during the experience pe	iod but were made available thereafter.
	Pre ACA Terminated Products
HIOS Product ID	HIOS Product Name
N/A	N/A
	Post ACA Terminated Products
HIOS Product ID	HIOS Product Name
N/A	N/A

^{1} This exhibit may include a greater number of HIOS Product IDs than the URRT, WS2, as this list additionally includes terminated Product IDs that were introduced after the experience period.